The Catholic Community of St. John & Blessed Sacrament

Duties of the Sunday and Holy Day Readers



Opening Prayer

The Catholic Community of St. John & Blessed Sacrament

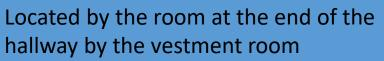
Gracious and Holy Father, give us the wisdom to discover you, the intelligence to understand you, the diligence to seek after you, the patience to wait for you, eyes to behold you, a heart to meditate on you, and a life to proclaim you, through the power of the Spirit of Jesus, our Lord. Amen!



Preparing for Mass

- Arrive 20 minutes before Mass begins.
- Check to be sure the audio system light is turned on. There are two different locations to accomplish this.








On the brick wall between the piano and organ

Preparing for Mass

- Sign in and check the schedule to see who is reading with you.
- Introduce yourself to each other and review your readings.
- 10 minutes before Mass, if you have not seen/talked to your fellow reader and no one has signed in, speak to the celebrant. Enlist a reader from the assembly to fill in.



7 to 8 minutes before Mass

The Catholic Community of St. John & Blessed Sacrament

 The first reader takes the Introduction, Lectionary and general intercessions binder to the sanctuary.

Open the lectionary to the appropriate page and place the ribbons so

that the pages can be easily turned.

 Place the introductions on top of the lectionary so you are ready to read.

- Place the General Intercessions binder on the shelf in the ambo.
- Adjust the microphone.





- The first reader will read the Introductions for that Mass. Be sure there are no last minutes changes.
- Each Mass time has its own specific sheet. (please review before Mass and check with the ushers and organist about gift bearers and cantors)
- Cantors will do a short introduction for most Holy Days.
- Check with the Priest or Deacon on proper pronunciation of names.


The Catholic Community of St. John & Blessed Sacrament

• Once the organist has finished, make sure the Priest is in view and ready to approach the altar BEFORE you go to the ambo.

Reverence the altar by bowing towards the altar before you read the

introductions.

 When you are finished reading them, leave the sheet of introductions on the shelf in the ambo and return to your seat.



- If there is no deacon present, the second reader will carry the Book of Gospels to the altar.
- Hold the book slightly elevated. (not straight above your head, but in front of you slightly higher than your face. See photo on inside of sign in book)

- At Father Andrew's direction: Carry the Gospel so that the front is facing the assembly as you walk down the aisle. This means that you are looking at the symbol of St. John, which is the Eagle.
- Follow the altar servers down the aisle.
- Go to the left side and STAND until Father bows and genuflects.



The Catholic Community of St. John & Blessed Sacrament

• Then approach the altar from the left side, place the Book of Gospels gently and reverently in the center of the altar and return to your seat. (Place it face down on the altar so that the presiding priest

does not have to flip the book when he carries it to the ambo)



The First Reading

- After the Opening Prayer/Collect is concluded approach the ambo.
- Reverence the altar by bowing.
- Take a moment before beginning to read to ensure that people are settled and able to listen.
- It is not necessary or appropriate to introduce the reading by saying "The first reading is a reading from...." Proclaim exactly what the Lectionary specifies: "A reading from...." If at all possible, this phrase should be spoken while looking out at the assembly.
- After the reading is proclaimed, pause for a moment, look up and address the assembly with the words: "The Word of the Lord," wait for the assembly's response, "Thanks be to God," pause for a few moments of silence and return to your seat.

Responsorial Psalm, 7:30 Mass only



- At the 7:30 Mass, the first reader should step back a moment, pause and then step forward and start reading the Psalm.
- It is not necessary to introduce the Psalm by saying "The responsorial psalm is...." Simply start with the response and with a gesture invite the assembly to repeat it by raising your arm with your palm extended outward to indicate when the people should repeat the response. You may softly speak into the microphone to help them repeat the response.

The Second Reading

- Once the cantor or first reader has left the ambo, the second reader will rise and go to the ambo. Reverence the altar by bowing.
- The same instructions apply for the second reading as for the first.
- After the assembly has responded to that reading with "Thanks be to God,"
 pause for a few moments, reverently close the Lectionary and place on the
 lower shelf of the ambo. Be mindful of the microphone so that you do not
 hit it. Return to your seat and remain standing in place as the symbol you
 are of the Word of God among us.
- Note: Sometimes the Book of Gospels is not carried up in procession to the altar. If it is not on the altar, leave the lectionary open on the ambo, because the celebrant will read the Gospel from the Lectionary.


The General Intercessions



- If there is no deacon, the second reader will also read the General Intercessions after the Creed.
- Be aware that these are different for each Mass time. Before Mass, be sure your mass time sheet is the first one on top and you have checked with the presider on the proper pronunciation of the names.
- Approach the ambo during the last few sentences of the Creed so you will be ready, with the book open, after Father has finished the short introductory prayer.

The General Intercessions

- Remember to reverence the altar by bowing your head.
- There are times when we may not recite the Creed, i.e. Baptisms, commissioning, anniversaries, etc.
- When there is a baptism, quietly approach the ambo while the celebrant is still at the Baptismal Font. For other special ceremonies, be alert to what the presider is doing and be prepared to approach the ambo at the appropriate time.



General Intercessions



- Be aware of the seasonal changes in how the response may be done.
- Check with the organist if there is any doubt on how the response should be handled.
- Remain standing at the ambo with the book open until the celebrant has said the concluding prayer for the Prayer of the Faithful.

General Intercessions

The Catholic Community of St. John & Blessed Sacrament

 Close the book and place it on the shelf under the ambo and return to your place in the assembly.



- It is the responsibility of the second reader to carry the Lectionary, the Book of Gospels, the Introduction sheet and the General Intercessions binder back to the vesting room after Mass.
- Place the books on the counter and return the introduction sheet to the 3 ring binder that has been provided for the purpose of keeping all the introductions together in the same spot.
- If there is another Mass to follow, remove the General Intercessions from your Mass to the back of the book so that the intercessions for the next Mass are in front and ready for that Mass.

Things to Remember



- It is important that you handle the books that we use with reverence.
- Apart from the readings within them, the books themselves, especially the Book of Gospels, are symbols of our faith and of the salvation of Christ throughout the history of God's people.
- They should be carried with two hands and picked up and put down carefully.

Things to Remember

- Your choice of attire also says something about your ministry and the importance of us gathering in praise and worship of our Lord.
- Most often you will know when you will be serving as a reader, a leader within the community of our parish.
- Therefore, you should be dressed in such a way as to convey that you knew you were coming to serve and cared about that service to the people and to God.
- Your clothing should never distract from your ministry.
- Give some thought to what clothes in your wardrobe would be most appropriate, keeping in mind that simplicity and dignity should be your goal.

Resource



 Guide For Lectors, The Liturgical Ministry Series by Virginia Meagher and Paul Turner.

 Please contact Alex Boros at 810-653-8425 or Brenda Stikeleather at 810-653-8501 for scheduling requests or changes to your contact information. Conclusion

The Catholic Community of St. John & Blessed Sacrament

Questions??

Closing Prayer

The Catholic Community of St. John & Blessed Sacrament

Praise to you, Lord God,
king of the universe,
and all glory to your name.
I praise you and thank you for calling me
to proclaim your word to your beloved people.

Open the hearts of all who worship with us, so that they may hear your voice when I read. Let nothing in my life or manner disturb your people or close their hearts to the action of your Spirit.

Cleanse my heart and mind, and open my lips so that I may proclaim your glory. All praise to you, heavenly Father, through the Lord Jesus in the Holy Spirit, now and forever. **Amen**.

